

# Quality Management with WMS in D365 F&SC

Carol Sikes - Lead Consultant, Argano

## Agenda

- Introduction
- Quality management with WMS scenarios
- Walk through configuration of scenarios
- Demo scenarios in Dynamics 365
- Q&A

## Introduction

## **D365 Quality Management Processes**



Source: Microsoft Learn

## Scenarios

- Receipt requires mandatory quality order
- Receipt requires quality check, order on failure
- Receipt requires inventory segregation, no QMS in use



## Mandatory quality order on receipt

#### **WMS Configurations**

- Quality item sampling (to QA)
- Quality order (from QA)

#### For both:

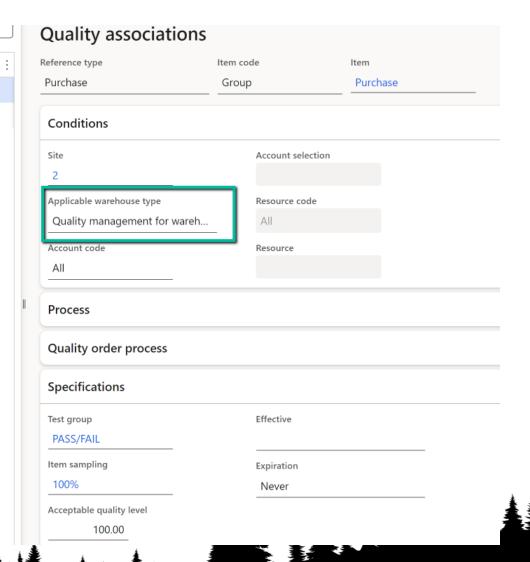
- Work classes
- Work templates
- Locations
- Location directives
- Mobile device menu items
- Mobile device menu

• Warehouse

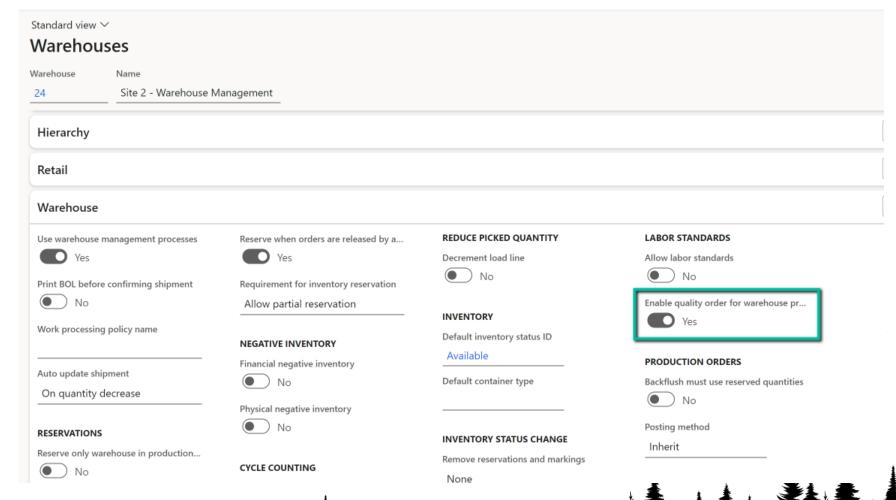
#### **QMS Configurations**

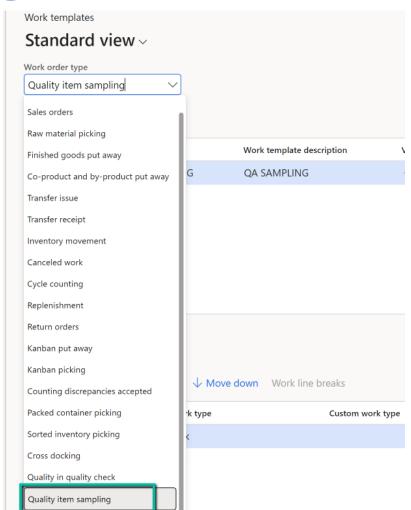
- Test(s)
- Test variable(s)
- Test group(s)
- Item sampling(s)
- Quality association
- Test instruments (optional)

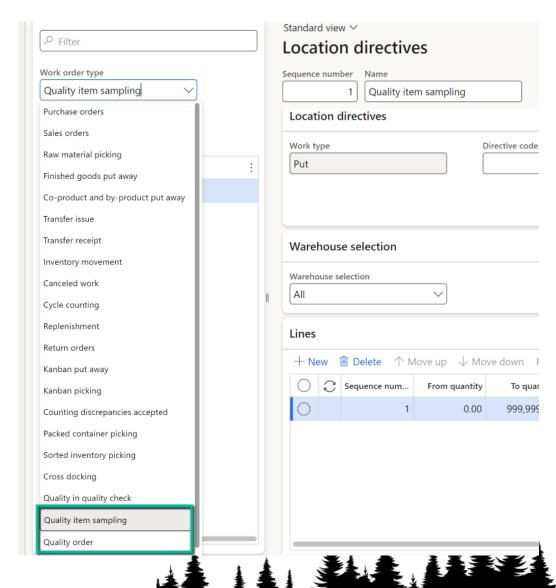
Reference type	Item code $\  \                  $	Item
Purchase	Group	Purchase
Production	Group	Production













## Demo mandatory quality order











## **Quality Check on Receipt**

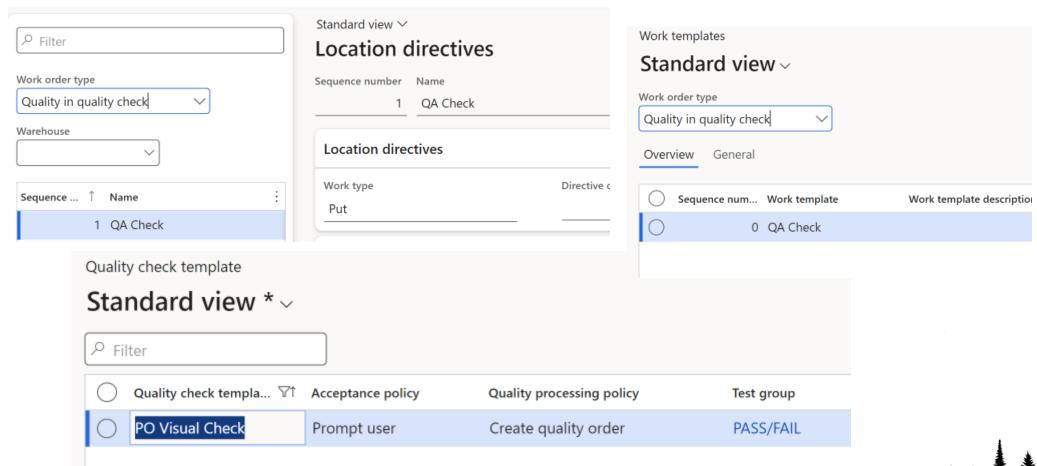
#### **WMS Configurations**

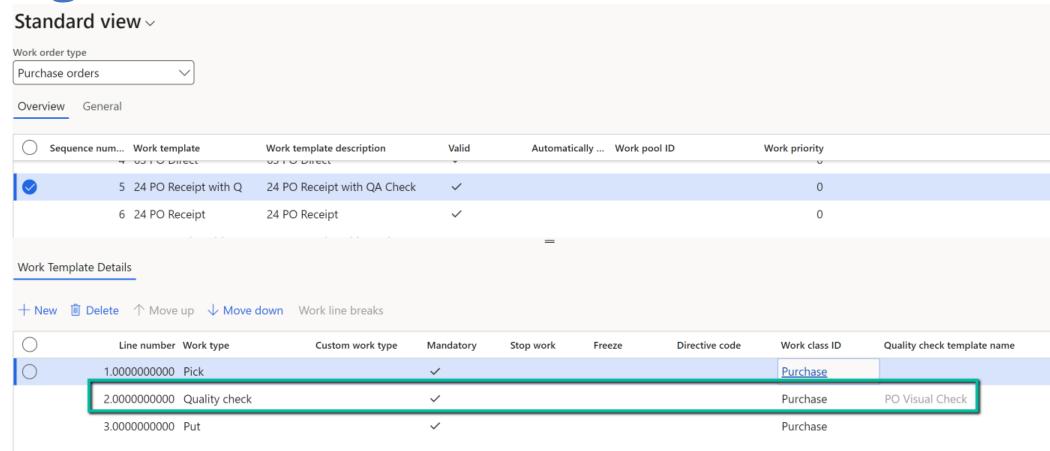
- Quality in quality check Configurations needed:
- Quality check template
- Work class
- Work templates
  - QA check
  - Work template for PO or production
- Location
- Location directive
- Mobile device menu item
- Mobile device menu

## QMS Configurations (optional if work only)


- Test(s)
- Test variable(s)
- Test group(s)
- Item sampling(s)
- Quality association (optional)

• Test instruments (optional)





## Demo quality check during receipt

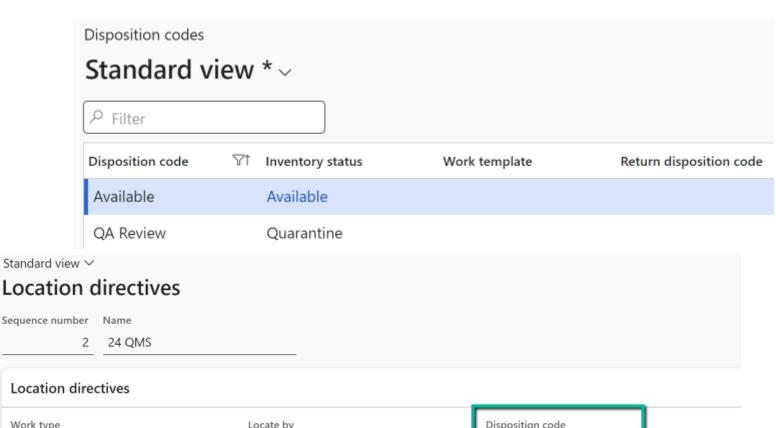


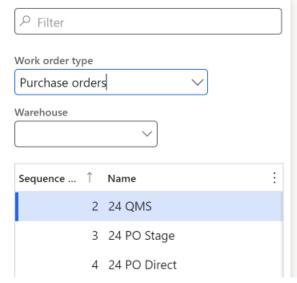
## Receipt requires inventory segregation

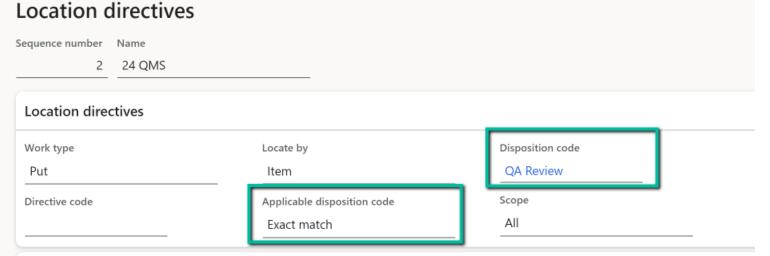
#### **WMS Configurations**

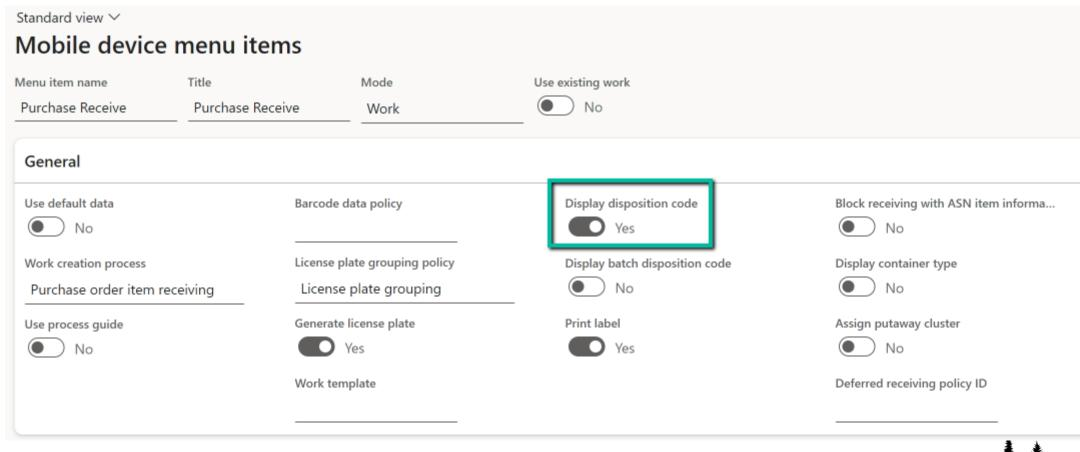
- Work classes & templates are for normal PO or production receipt
- Inventory status
- Disposition code
- Mobile device menu item
- Location

- Location directive
- Mobile device menu











## Demo disposition on receipt



## Things to consider

- QA Check must be performed during the put-away work execution (LP grouping cannot be used for receive & put-away option)
- If <100% Sampling for quality order, work will be split between regular put-away and QA work
- Full blocking cannot be selected for quality associations set to quality management for warehouse processes (100% sampling would achieve the same)

Quality order work does not allow "Consolidate" strategy



