

dynamicscon.com

Dyn BC-Just the Basics! Posting Flows unraveled



Sandy Wickman
Senior Business Consultant
LBMC Technology Solutions, LLC

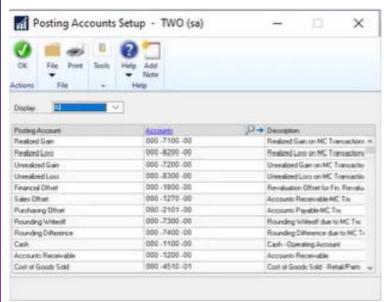


Senior Business Consultant Sandy.Wickman@LBMC.com

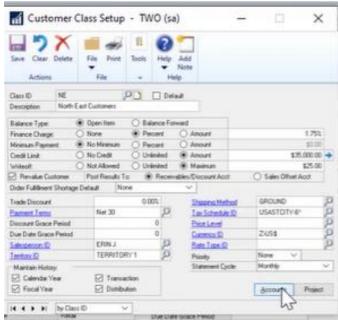
Sandy Wickman

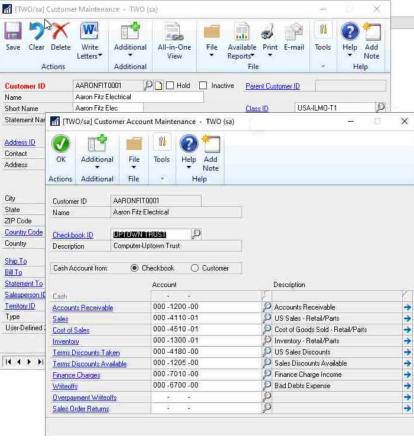
- Over 25 years of GP & 3 years of BC experience
- Business Process improvement expertise
- Significant focus on Mixed Mode Manufacturing
 & Distribution verticals
- Microsoft Certified Professional
- Accounting & Business educated





GP Posting Setups hierarchy





Customer, Vendor, and/or Item accounts

Posting Groups

Go to Pages and Tasks

> FA Posting Groups Administration

> Job Posting Groups Administration

> Vendor Posting Groups Administration

Customer Posting Groups Administration

> Employee Posting Groups Administration

> Inventory Posting Groups Administration

> VAT Product Posting Groups Administration

> Bank Account Posting Groups Administration

> VAT Business Posting Groups Administration

> Gen. Business Posting Groups Administration

> General Product Posting Groups Administration

> VAT Prod. Posting Group Conv. Administration

> Gen. Prod. Posting Group Conv. Administration

BC Posting Setups

Several different posting groups



Specific posting groups

Focus on the Balance Sheet accounts

General posting groups

Focus on the Income Statement accounts



Specific posting groups

The following table describes the posting groups that are specific to types of data.

Туре	Description
Customer Posting Groups	Define the accounts to use when you post accounts receivable transactions. If you use inventory with receivables, the accounts that the sales order lines post to are determined by the general business posting group assigned to your customer, and the general product posting group assigned to the inventory item. See <i>General Business Posting Groups</i> and <i>General Product Posting Groups</i> in the General posting groups section. Set up these posting groups on the Customer Posting Groups page.
Vendor Posting Groups	Define where to post transactions for payables accounts, service charge accounts, and payment discount accounts. This is similar to customer posting groups. Set up these posting groups on the Vendor Posting Groups page.
Inventory Posting Groups	Define inventory posting groups that you then assign to the relevant item accounts on the Inventory Posting Setup page. This way, when you post entries concerning an item, the system will post to the G/L account that is set up for the combination of inventory posting group and location that is linked to the item. Inventory posting groups also provide a good way to organize your inventory, so you can separate items by their posting group when you generate reports. Set up these posting groups on the Inventory Posting Groups page.
Bank Account Posting Groups	Define the general ledger accounts that bank account entries are posted to. For example, this can simplify the processes of tracing transactions and reconciling bank accounts. Set up these posting groups on the Bank Account Posting Groups page. We recommend that these G/L accounts have the Direct Posting field set to <i>No</i> .
Fixed Assets Posting Groups	Define accounts for different types of expenses and costs, such as acquisition costs, accumulated depreciation amounts, acquisition costs on disposal, accumulated depreciation on disposal, gains on disposal, losses on disposal, maintenance expenses, and depreciation expenses. Set up these posting groups on the FA Posting Groups page.

BC Posting Setups

Customer = A/R & Discounts Vendor = A/P

tems+ with LOCATIONS!= Inventory & COGS

General posting groups

The following table describes the general posting groups.

Type	Description
General	Assign this group to customers and vendors to specify who you sell to, and who you buy from.
Business	Set up these posting groups on the Gen. Business Posting Groups page. When you do, think
Posting	about how many groups you'll need to break down sales and purchases. For example, group
Groups	customers and vendors by geographical area, or by the type of business.
General	Assign this group to items and resources to specify what you sell, and what you buy. Set up these
Product	posting groups on the Gen. Product Posting Groups page. When you do, consider the number of
Posting	groups you'll need to break down sales by product (items and resources) and purchases by items
Groups	For example, divide these groups by raw materials, retail, resources, capacity, and so on.
General	Combine business and product posting groups and choose the accounts to post to. For each
Posting	combination of business and product posting groups, you can assign a set of general ledger
Setups	accounts. For example, you can post the sale of the same item to different general ledger
	accounts because customers are assigned to different business posting groups. Set these
	configurations up on the General Posting Setup page.



General Business posting groups

WHO!?

Customer = A/R & Discounts Vendor = A/P

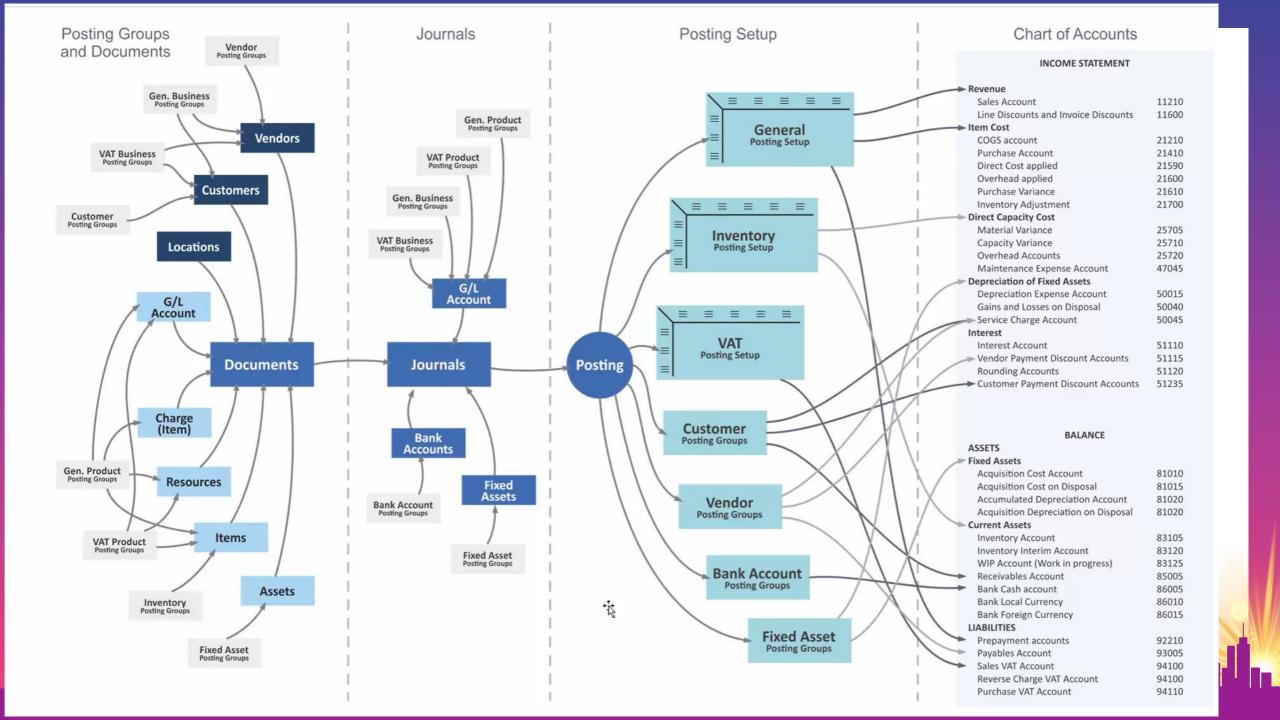
General Product posting groups

WHAT!?

TTEVIS + with LOCATIONS! = Inventory & COGS

General posting <u>setup</u>

Group them together!



General Business posting group best practices

Customers and Vendors into regions, segments, industries, or other categorizations that your business needs to track and/or report on



General Product posting group best practices

Items into What you sell or buy such as .. use in manufacturing, product line, services versus hardgoods, etc.



Posting Groups used directly on G/L Accounts and/or for consolidations

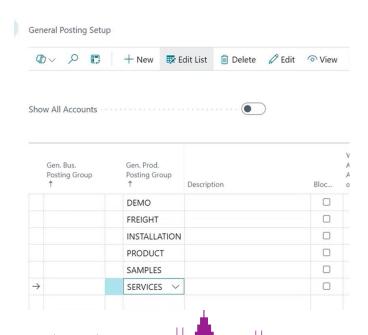
When posting using Journals, not using Documents

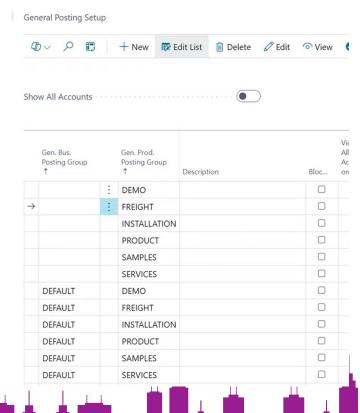
NO.		TOTALING	GEN. POSTING TYPE	GEN. BUS. POSTING GROUP	GEN. PROD. POSTING GROUP	VAT BUS. POSTING GROUP	VAT PROD. POSTING GROUP
10000	1						
11000							
11100							
11210	:		Sale	DOMESTIC	ITEMS	DOMESTIC	VAT25
11220			Sale	EU	ITELITEMS	EU	VAT25
11230			Sale	EXPORT	ITEMS	EXPORT	VAT25



Does not always have a customer or vendor (ie item adjustments), also have a blank for each General Prod Posting Group

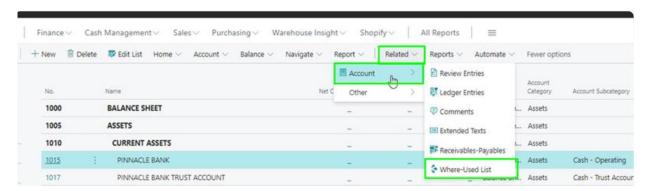
General Posting Setup



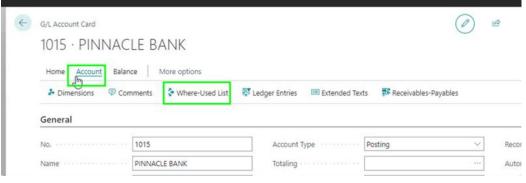


Posting groups are setup, now.... where is this account included/used? Where Used!







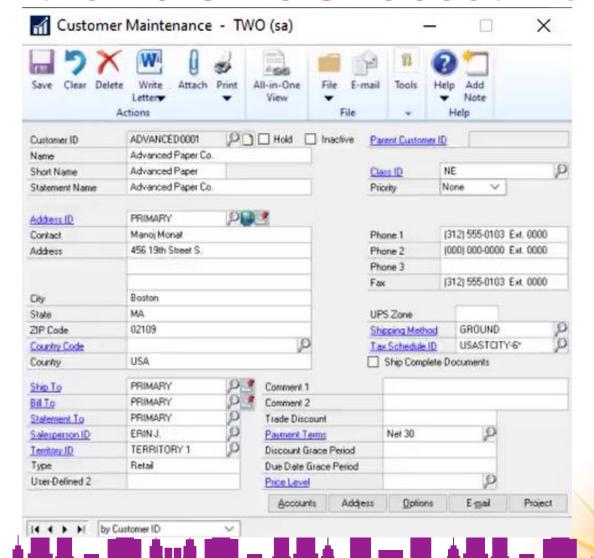




Within GP on Customers/Vendors

Class ID or in rare cases, specific to any one Customer or Vendor

Automate the GL accounts



Within BC on Customer Invoice

Select a Dimension on the customer/vendor to further define the correct accounting



Within BC on Customer Invoice

S-INV102229 · TREY RESEARCH

☐ Post ∨ ☐ Rele	ase 🗸						
General					Show more		
Customer Name	TREY RESEARCH		Posting Date · · · · · · ·	7/25/2024			
Contact · · · · · · · · · · · · · · · · · · ·	Helen Ray		Due Date	2/17/2025			
Oocument Date	2/3/2025		Status · · · · · · · · · · · · · · · · · · ·	Open			
					增 63		
	anage Line [™] New Line	elete Line			\$		
		elete Line Item Referenc No.	te Description	Location			

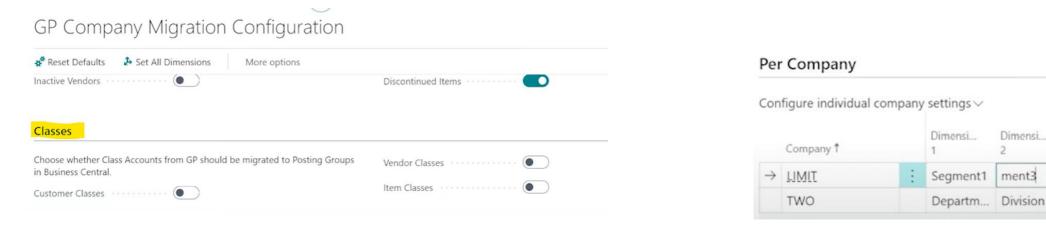
Bonus Content

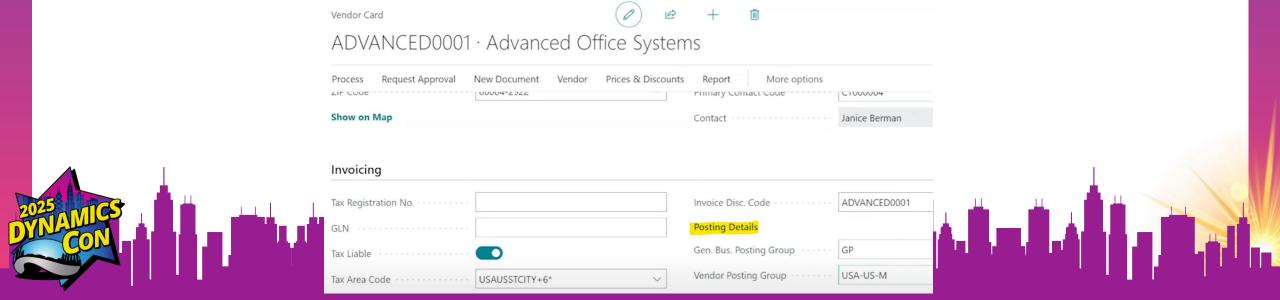


Migration option

Dimensi...

ment3 V







Sandy Wickman
Sandy.Wickman@LBMC.com
Senior Business Consultant
LBMC Technology Solutions, LLC





